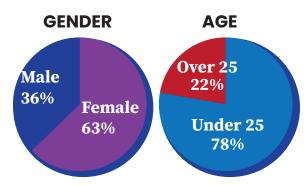
# GERMANNA AT-A-GLANCE 2022-23

Top-ranked in Virginia • Recognized as an Aspen Institute Top 150 Community College

• Designated as a Military & Military Spouse Friendly College

# **STUDENTS: 11,829**





Student-faculty ratio 23-to-1 Retention rate 69.8%\*

Germanna serves students in seven Virginia counties and one city as well as 20 states and countries across the world

# **LOCATIONS**

- A Fredericksburg Area Campus
- **B** Locust Grove Campus
- Barbara J. Fried Center
- Daniel Technology Center
- Fredericksburg Center for Advanced Technology
- Global: Germanna.edu

### **AFFORDABILITY & FINANCIAL SUPPORT**

- In-state & military tuition \$164 per credit hour or under \$10,000 total for an associates degree
- One million+ scholarship dollars awarded

### **PATHWAYS**

Advanced Manufacturing & Education & Skilled Trades & Healthcare & Public Service & Safety & Science, Math & Engineering

College & University Transfer

Computer & Information Technology

Short-term certifications • Transferable associate degrees • Workforce credentials

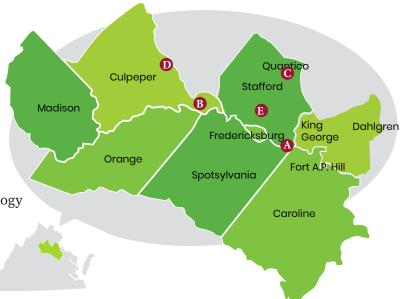
## **TOP TRANSFER PARTNERS**

UMW • VCU • GMU • ODU • JMU • VSU • UVA

#### **SUPPORT SERVICES**

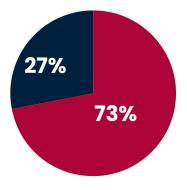
Academic advising
Accessibility resources
Career assessment
& planning
Counseling
Food pantry

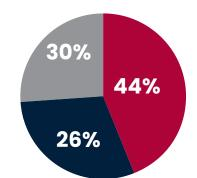
Library & research support
Math & writing help
Mentoring support
Technology access
Transportation & housing
Tutoring



<sup>\*</sup> Represents regular enrolled students who have not graduated

# STAFFORD COUNTY





### **TOP FIVE PROGRAMS**

General Studies
Business Administration
General Studies Pre-BSN
Health Professions Preparation
Cybersecurity

#### **2023 ENROLLMENT**

- Dual Enrollment
- Regular

# **2023 LOCATION**

- Online
- In Person
- Both

# **STUDENTS ENROLLED**

	2018-19	2019-20	2020-21	2021-22	2022-23 <sup>†</sup>
All	2,899	3,010	3,229	3,074	3,226
Dual	555	506	730	698	896
Regular	2,357	2,508	2,520	2,382	2,359

#### **CLASS LOCATION**

	2018-19	2019-20	2020-21	2021-22	2022-23 <sup>†</sup>
In Person	1,985	1,973	649	818	1,134
Online	626	693	2,559	1,949	1,674
Both	939	1,014	153	762	986

#### **RACE**

)18-19	2019-20	2020-21	2021-22	2022-23
)	107	110	133	146
74	522	582	562	627
5	444	473	508	537
35	1,627	1,685	1,504	1,529
35	310	379	367	387
7	) 74 5 35	107 74 522 5 444 635 1,627	107 110 74 522 582 5 444 473 635 1,627 1,685	107 110 133 74 522 582 562 5 444 473 508 635 1,627 1,685 1,504

#### **GENDER**

	2018-19	2019-20	2020-21	2021-22	2022-23
Female	1,711	1,788	1,945	1,835	1,914
Male	1,186	1,212	1,263	1,198	1,258
Unknown	2	10	21	41	54

#### **FINANCIAL AID AWARDED**

YEAR	<b>STUDENTS</b>	<b>AMOUNT</b>	PELL	AMOUNT SC	HOLARSHIP	<b>AMOUNT</b>
2018-19	816	\$3,244,586.52	562	\$1,725,504.96	144	\$126,363.47
2019-20	954	\$4,041,673.94	670	\$2,234,388.56	205	\$204,653.90
2020-21	970	\$3,776,346.88	685	\$2,217,915.10	206	\$211,306.98
2021-22	959	\$3,655,867.24	675	\$2,159,963.98	179	\$177,653.61
2022-23†	913	\$3,758,955.64	648	\$2,244,172.82	85	\$104,395.73

Dr. Janet Gullickson, President jgullickson@germanna.edu • (540) 891-3031